# ROTAVIRUS SYMPOSIUM

MARCH 14-16 2023 BALI INDONESIA

Learn more on www.sabin.org

# ROTAVIRUS VACCINE PRODUCT SWITCH IN GHANA: AN ASSESSMENT OF SERVICE DELIVERY COSTS, PROGRAM SWITCH COSTS AND COST-EFFECTIVENESS

<u>Richmond Owusu<sup>1</sup></u>, Frédéric Debellut<sup>2</sup>, Mercy Mvundura<sup>3</sup>, John Bawa<sup>4</sup>, Kwadwo Odei Antwi-Agyei<sup>4</sup>, George Armah<sup>5</sup>, Justice Nonvignon<sup>1</sup>

- <sup>1</sup> School of Public Health, University of Ghana Ghana
- <sup>2</sup> PATH Switzerland
- <sup>3</sup> PATH Seattle USA
- <sup>4</sup> PATH Ghana
- <sup>5</sup> Noguchi Memorial Institute of Medical Research, University of Ghana Ghana



# UNIVERSITY OF GHANA

SCHOOL OF PUBLIC HEALTH

# Outline

Background

Methods

Results

**Conclusion & Policy Implications** 



# Background





	ROTARIX	ROTAVAC
Vaccine type	RV1 (monovalent human rotavirus vaccine)	RV1 (monovalent human rotavirus vaccine)
Serotypes	RIX4414	116 E
Schedule	2-dose	3-dose
WHO PQ date	2009	January 2018
Presentation	1 dose plastic tube	5 or 10 dose vials
Shelf-life	36 months at 2 to 8°C	60 months at -20°C 6 months at 2 to 8°C post-thaw
Cold chain volume per dose	17.12 cm³ (in 50-dose carton)	4.2 cm <sup>3</sup> (5-dose presentation) 3.2 cm <sup>3</sup> (10-dose presentation)
VVM	VVM Type 14	VVM Type 2

Switch requires resources

Product characteristics impact supply chain and service delivery costs

Vaccine price impact procurement costs



# Objective

 Project objective: To generate evidence that will contribute to the sustainability of the Ghana immunization program and may inform other countries in the region on the potential value of switching rotavirus vaccines.

#### Main activities:

- Assess the introduction costs associated with the switch from ROTARIX to ROTAVAC and the incremental supply chain and service delivery costs associated with each vaccine in Ghana.
- Generate data to inform an update to an earlier impact and costeffectiveness study to include information on the new vaccine.



#### Methods - switch costs

•Used mostly existing data from the program to assess both financial and economic costs of the switch.

•Each switch-related activity was identified - planning, stakeholder engagement, training, and social mobilization and IEC and costed through interviews



#### Methods - supply chain and service delivery costs

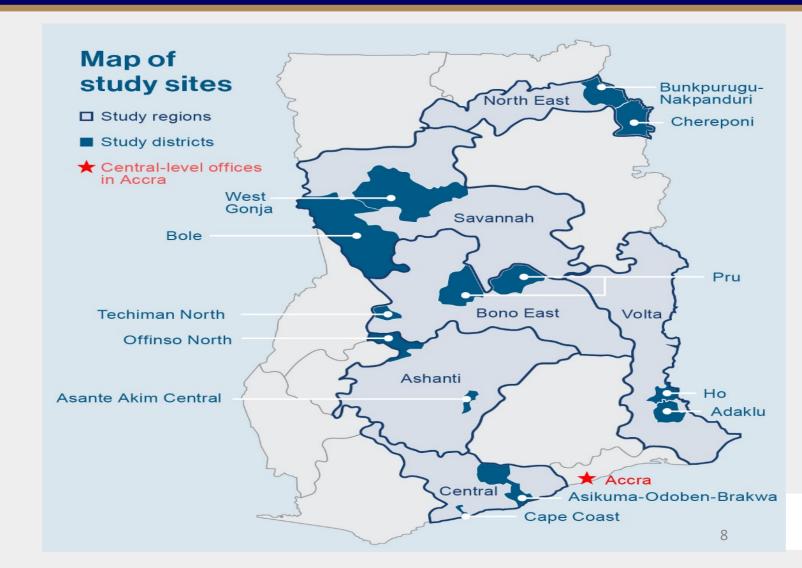
- Estimated supply chain and service delivery costs per dose for ROTARIX and ROTAVAC
- •Ingredients-based micro-costing study using mix of primary and secondary data collection.
- -Cost data collected were: vaccine transport and storage, human resources, and waste management, as relevant to each level of the supply chain.

• Used cross-sectional data collection through interviewing key immunization staff at a sample of facilities and administrative offices (using structured costing questionnaires).

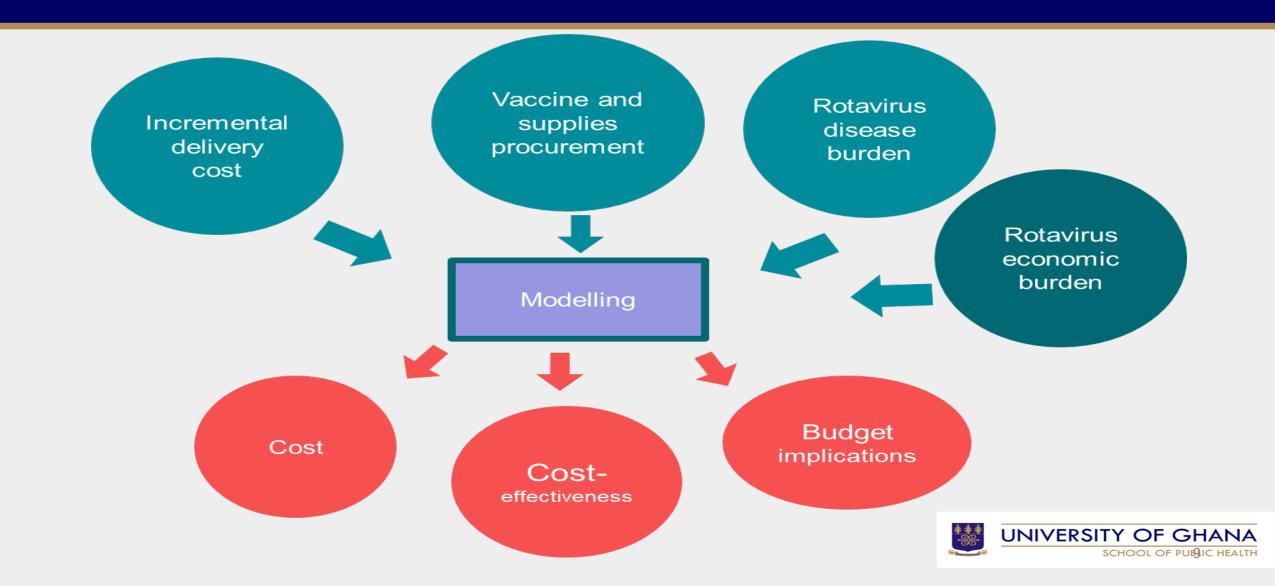
#### Methods - Supply chain and service delivery costs

 Purposive sampling of 8 regions to reflect Ghana's three ecological zones

 Random sampling of 12 districts and 36 health facilities.



#### Methods – Cost-effectiveness Analysis



#### Methods – Cost-effectiveness Analysis

UNIVAC model (version 1.4.29)

#### **Study characteristics**

• 10-year time horizon from the switch to ROTAVAC in 2020.

- Government and societal perspectives.
- Comparing ROTARIX, ROTAVAC 5-dose, and ROTAVAC 10-dose to no vaccination and to each other.





#### Methods – CEA - Vaccine prices

- •Base-case scenario reflects Ghana co-financing based on last Gavi projection of Ghana transition, Ghana price fraction, and recently published <a href="RVV prices">RVV prices</a> from UNICEF.
  - o Ghana entered accelerated transition phase in 2022.
- •Low scenario assumes Ghana would slide back and remain in preparatory transition phase over the entire analysis period.
- •High scenario uses full vaccine prices.

Average vaccine "price" per course over analysis period\*

Vaccine	Base	Low	High
ROTARIX	\$3.54	\$3.28	\$5
ROTAVAC 5-dose	\$1.59	\$1.47	\$2.34
ROTAVAC 10-dose	\$1.17	\$1.11	\$1.8



#### Methods – CEA – Wastage rate

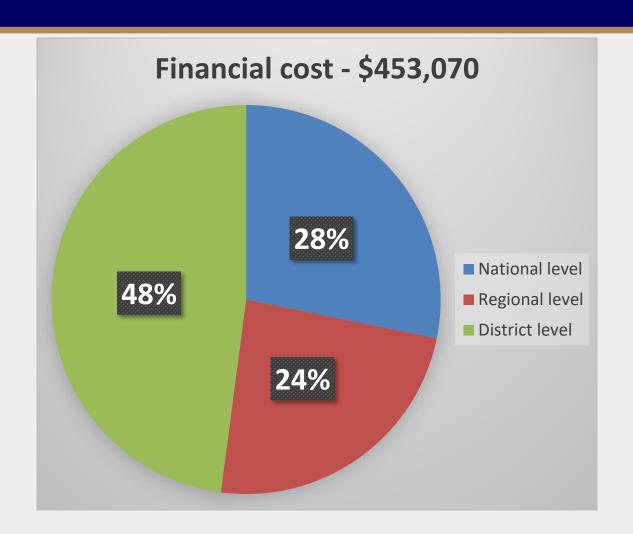
- Wastage rates informed by:
  - –Each vaccine presentation.
  - -EPI communication.
  - –PATH/Gavi wastage study.
- •Ghana not yet implementing the open vial policy for which ROTAVAC is now approved.

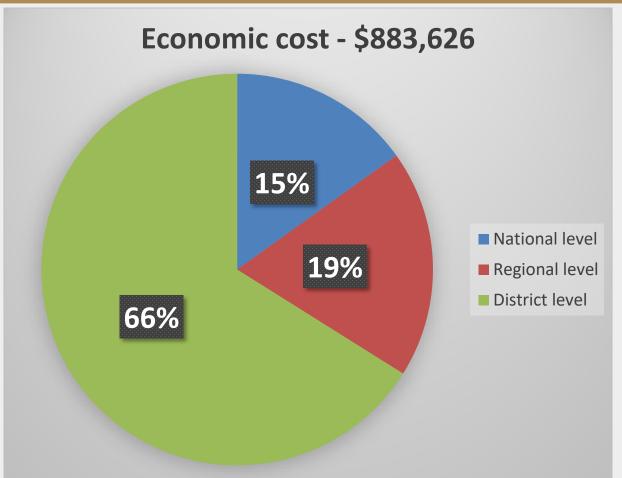
#### Vaccine wastage

Vaccine	Base	Low	High
ROTARIX	5%	2%	8%
ROTAVAC 5-dose	15%	5%	20%
ROTAVAC 10- dose	20%	10%	30%



#### Results – Switch costs





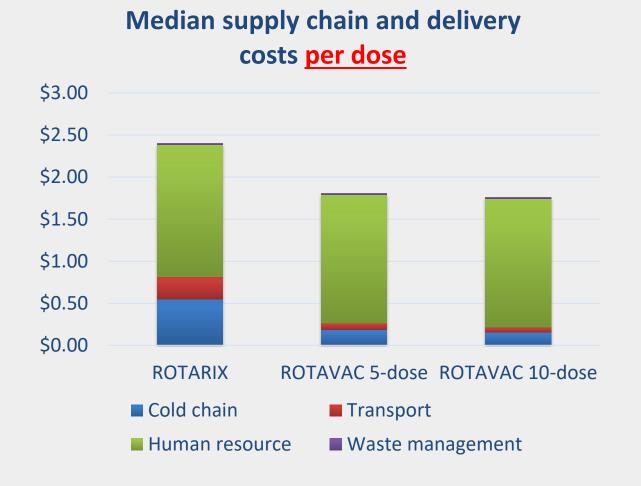


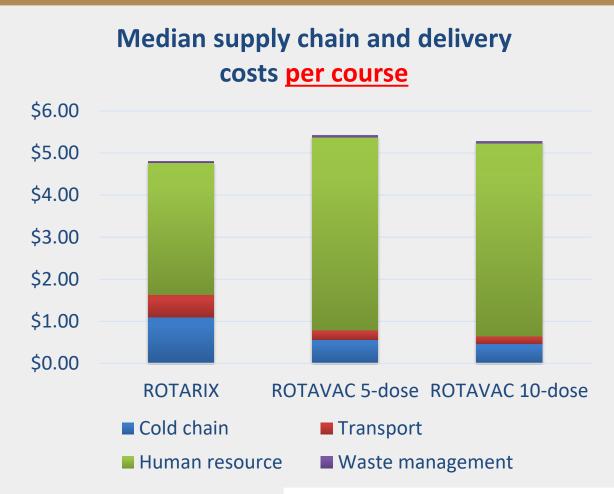
## Results – Supply chain & service delivery costs

Incremental cost per dose for supply chain and service delivery for rotavirus vaccines

Cost category	ROTAR	IX (1-dose)	ROTAVAC (5-dose)		ROTAVA	C (10-dose)
	Median	25 <sup>th</sup> and 75 <sup>th</sup> percentile	Median	25 <sup>th</sup> and 75 <sup>th</sup> percentile	Median	25 <sup>th</sup> and 75 <sup>th</sup> percentile
National	\$0.024	NA	\$0.017	NA	\$0.016	NA
Regional	0.01	\$0.007; \$0.011	\$0.005	\$0.004; \$0.006	\$0.005	\$0.004; \$0.005
District	\$0.14	\$0.08; \$0.21	\$0.10	\$0.06; \$0.14	\$0.09	\$0.06; \$0.14
Health facility	\$2.23	\$1.10; \$4.51	\$1.69	\$0.84; \$3.04	\$1.65	\$0.82; \$2.93
Incremental cost per dose	\$2.40	\$1.21; \$4.74	\$1.81	\$0.92; \$3.20	\$1.76	\$0.90; \$3.09
Incremental cost per course	\$4.80	\$2.42; \$9.48	\$5.43	\$2.76; \$9.60	\$5.28	\$2.70; \$9.27

#### Results – Cost Profile for supply chain & service delivery costs







## Results – Health Impact (2020 – 2029)

Assume similar health impact for all vaccines

	Without vaccine	With vaccine	Difference
RVGE cases	4.4 million	2.7 million	1.7 million
RVGE visits	1.9 million	1.1 million	800,000
RVGE hospitalizations	251,000	135,000	116,000
RVGE deaths	14,000	7,500	6,500
Discounted DALYs lost	360,000	192,000	167,000

<sup>•</sup> RVGE = rotavirus gastroenteritis



<sup>•</sup> DALY = disability-adjusted life year

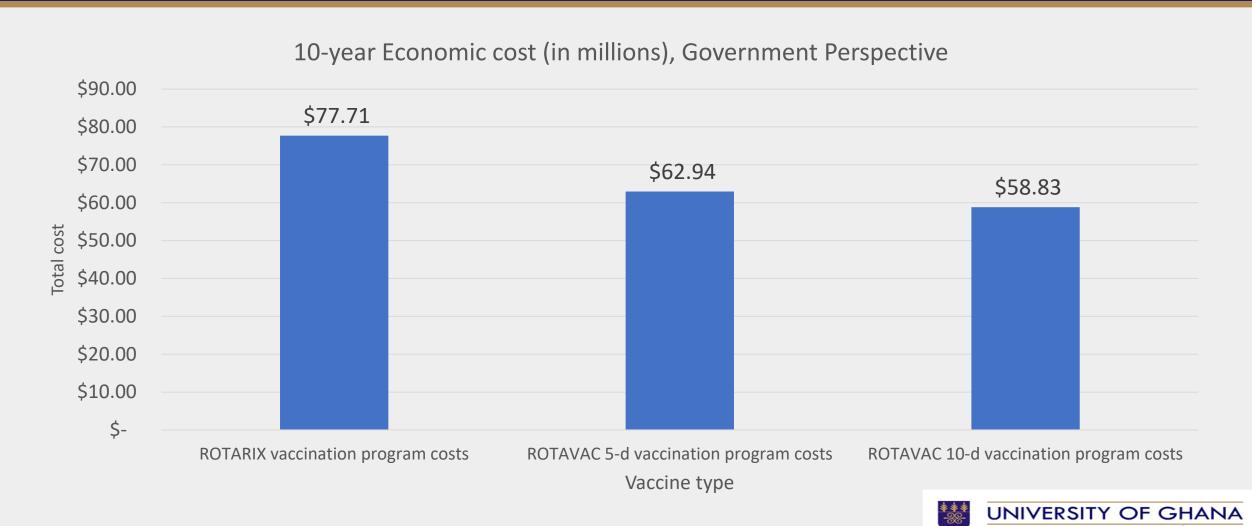
# Results – Budgetary implications

Base scenario 2020-2029, government perspective, all cost undiscounted

Year	Fully vaccinated children	Averted healthcare costs	ROTARIX vaccine and supplies procurement costs (in millions)	ROTAVAC 5-d vaccine and supplies procurement costs (in millions)	ROTAVAC 10-d vaccine and supplies procurement costs (in millions)
2020	785,630	\$0.49	\$2.26	\$1.21	\$1.43
2021	791,490	\$0.49	\$2.27	\$1,21	\$1.43
2022	<b>2022</b> 799,781 <b>2023</b> 809,423		\$2.70	\$1.31	\$0.98
2023			\$3.12	\$1.54	\$1.16
2024	<b>2024</b> 819,238 \$0.5		\$3.52	\$1.77	\$1.34
2025	<b>2025</b> 827,544 \$		\$3.92	\$1.56	\$1.19
2026	833,905	\$0.51	\$4.33	\$1.75	\$1.34
2027	<b>2027</b> 838,892 \$0.52		\$4.71	\$1.92	\$1.48
2028	843,040	\$0.52	\$4.74	\$1.93	\$1,48
2029	847,359	\$0.52	\$4.76	\$1.93	\$1.48
10-year total	8,196,301	\$5.07	\$36.33	\$16.13	\$13.32

#### Results – Economic cost

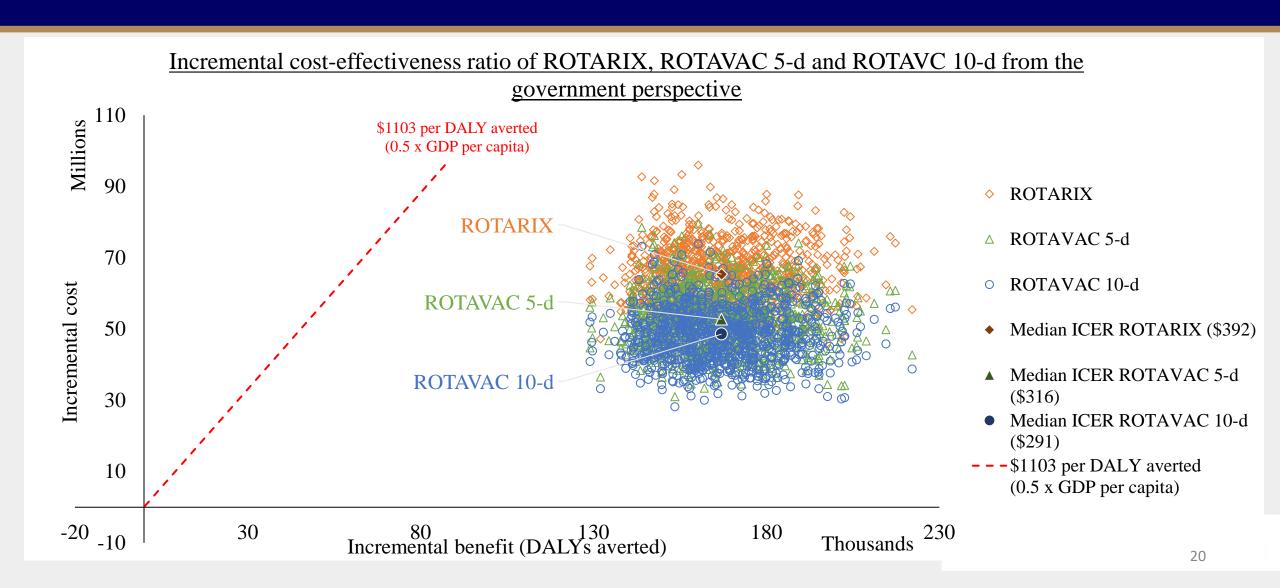
Base scenario 2020-2029, government perspective, all cost undiscounted



# Results – Incremental cost-effectiveness ratios Base scenario, 2020-2029

Vaccine evaluated	Cost per DALY averted Comparator: No vaccination (2020-2029)	Cost per DALY averted Comparator: ROTARIX (2020-2029)
ROTARIX Government perspective Societal perspective	\$370 \$360	-
ROTAVAC 5-dose Government perspective Societal perspective	\$309 \$298	Cost-saving Cost-saving
ROTAVAC 10-dose Government perspective Societal perspective	\$283 \$273	Cost-saving Cost-saving

#### Results – Probabilistic analysis



# Conclusion & Policy Implications

- 2020 rotavirus vaccine switch costs in Ghana amounted to ~\$450,000 (financial costs) or ~\$880,000 (economic costs).
- The incremental supply chain and service delivery cost per dose with ROTARIX was \$2.40, with ROTAVAC 5-dose was \$1.81, and with ROTAVAC 10-dose was \$1.76.
- •Rotavirus vaccination remains cost-effective in Ghana, even in absence of Gavi support.



# Conclusion & Policy Implications

- •Ghana's switch from ROTARIX to ROTAVAC is cost-saving assuming the health impact remains the same.
  - Accounting for lower incremental delivery cost per dose and vaccine procurement, vaccine program cost is about \$15 million lower with ROTAVAC 5-dose (\$19 million lower with ROTAVAC 10-dose).
- •Vaccine and supplies procurement for the government is \$20 million less costly with ROTAVAC 5-dose and \$23 million less costly with ROTAVAC 10-dose.
- •Implementation of the open-vial policy with ROTAVAC will further reduce vaccine wastage and increase the economic advantage provided by this product.



# Acknowledgement

#### Thank you!







https://www.path.org/resources/switchrotarix-rotavac-ghana-answers-four-keyquestions/





#### Methods — Ethical Considerations

- •Research project was determined as non-Human Subject Research by the PATH Research Determination Committee (July 2020).
- Research protocol approved by ethics committees in Ghana:
  - o Ghana Health Service Ethics Review Committee: January 2, 2021.
  - Noguchi Memorial Institute for Medical Research Institutional Review Board (NMIMR IRB): January 14, 2021.
  - All ethics and approvals received by February 12, 2021.
- Adherence to national guidelines on the prevention of COVID-19 for research conduct.



#### Methods – CEA Main Parameters

- •Rotavirus incidence pre-vaccine era similar to originally published analysis.
- •Rotavirus mortality updated to account for estimates from different groups (WHO/CDC, MCEE, IHME).
- Disease age distribution updated with Ghana data from the Global RV surveillance network.
- Population projection data updated with UNWPP 2019.
- Incremental delivery cost uses supply chain and service delivery cost data generated by costing study.

#### Results – Switch costs

	USD		
	Financial	Economic	
District level	\$217,140	\$583,933	
Planning and coordination committees	\$0	\$73,797 (13%)	
Stakeholders' engagement workshops	\$20,124 (9%)	\$129,069 (22%)	
Training	\$160,580 (74%)	\$344,630 (59%)	
Social mobilization and IEC	\$36,436 (17%)	\$36,436 (6%)	



#### • Results: Switch costs (3/4)

		GHS		USD	
		Financial	Economic	Financial	Economic
Reg	gional level	636,083	977,385	\$108,134	\$166,156
	Regional planning committees	18,609	63,203	\$3,163 (3%)	\$10,745 (6.5%)
	Stakeholders' engagement workshop	0	4,525	\$0	\$769 (0.5%)
	Regional training	412,194	627,780	\$70,073 (65%)	\$106,723 (64%)
	Social mobilization and IEC	205,281	281,878	\$34,898 (32%)	\$47,919 (29%)

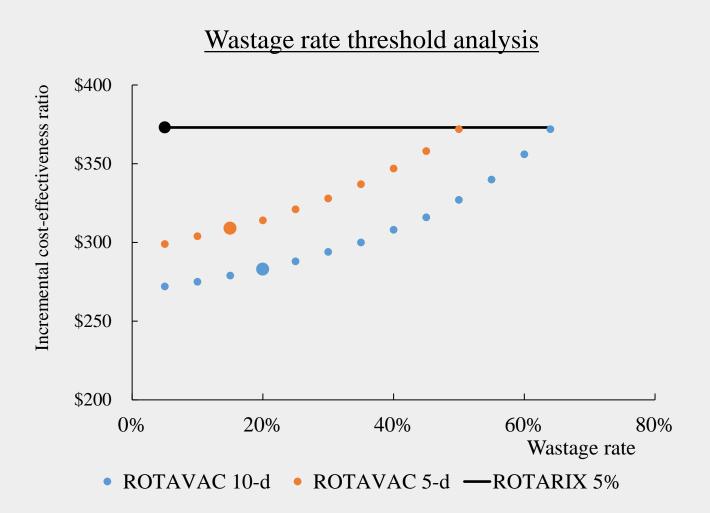
GHS = Ghanaian Cedi All USD values are 2020 USD

#### Results: Switch costs (4/4)

		GHS		USD	
		Financial	Economic	Financial	Economic
Dist	trict level	1,277,295	3,434,898	\$217,140	\$583,933
	Planning and coordination committees	0	434,100	\$0	\$73,797 (13%)
	Stakeholders' engagement workshops	118,374	759,230	\$20,124 (9%)	\$129,069 (22%)
	Training	944,589	2,027,236	\$160,580 (74%)	\$ <b>344,630</b> (59%)
	Social mobilization and IEC	214,332	214,332	\$36,436 (17%)	\$36,436 (6%)

GHS = Ghanaian Cedi All USD values are 2020 USD

#### Results – Wastage rate sensitivity analysis



- ROTAVAC 5-dose ICER equals
   ROTARIX ICER at 50% wastage rate.
- ROTAVAC 10-dose ICER equals
   ROTARIX ICER at 64% wastage rate

